

All units in stock for immediate shipment!

EMI's Solid Bronze Cluster Manifolds are available from stock. For molders who prefer to have hoses in-line and have the room to arrange them this way, these models provide the maximum number of connections in a compact, easily mounted configuration. Same quality brass construction and self-cleaning ball valves as the cluster models. Easily field serviceable.

Cluster Models:



4 Outlets with 1/2" NPT, & 3/4" NPT End Ports 4 Outlets with 1/2" NPT, & 1" NPT End Ports Page 83



6 Outlets with $1\!\!\!/ 2^{\scriptscriptstyle \rm T}$ NPT, & $11\!\!\!/ 4^{\scriptscriptstyle \rm T}$ NPT End Ports Page 84




8 Outlets with 1/2" NPT, & 11/2" NPT End Ports Page 85

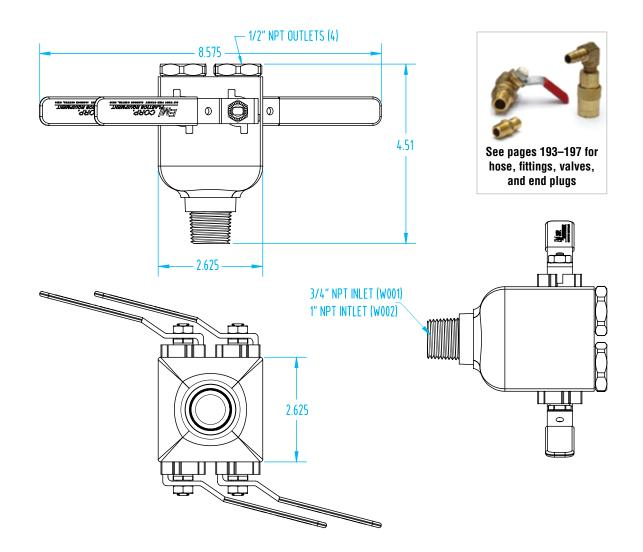
REPAIR KITS:

All EMI solid bronze water manifolds are field repairable. The repair kit includes: handle, nut, packing nut, stem, packing gland, thrust washer, two ball seats, and adaptor @ \$9.95 ea. Order *Quick# W000*. (Kit no. B6000-Z76.)

Manifold Quantity Discounts			
1–24	Net		
25 +	Less 5%		
Mix or M	Mix or Match for Discount		



Quick#	Part#	Description	Price
W001	VMC-041-M12	$3\!\!/_4$ NPT End Ports, $1\!\!/_2$ NPT Outlets (4)	\$131
W002	VMC-041-M16	1" NPT End Ports, 1/2" NPT Outlets (4)	\$131





Bronze Water Manifolds

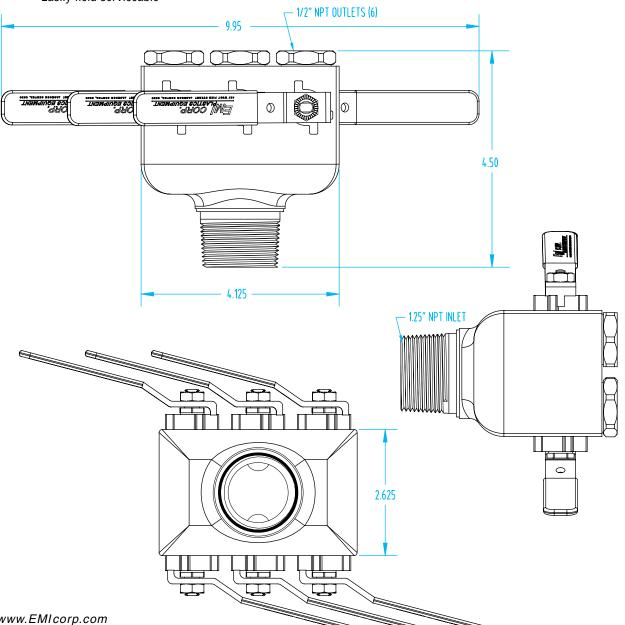
6 Outlet, Cluster Model



Features:

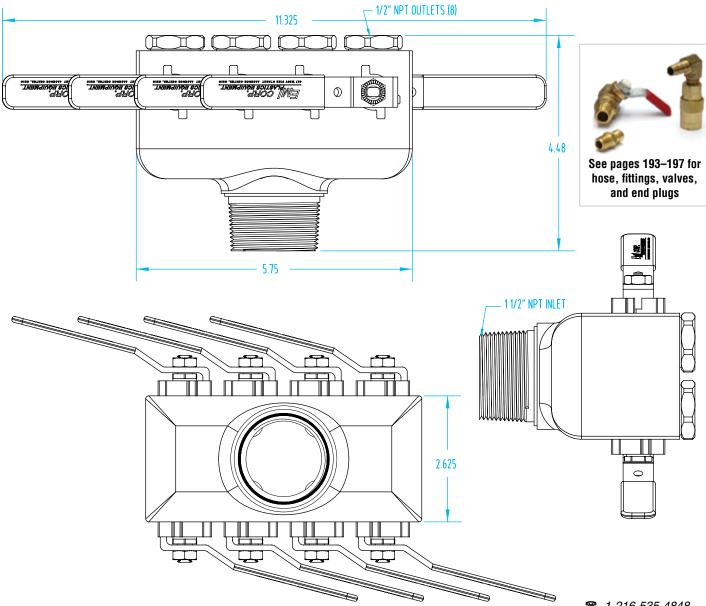
- Constructed from solid cast bronze for dependable corrosion-free and rust-free operation
- Perfect when water quality is poor
- · Pressure rated to 120 psi
- Temperature rated to 180°F
- · Brass ball valves are self-cleaning for low maintenance
- · Valves are reinforced with Teflon® seats for lubrication-free operation
- Easily field serviceable

Quick#	Part#	Description	Price
W003	VMC-061-M20	11/4" NPT End Ports, 1/2" NPT Outlets (6)	\$177





Quick#	Part#	Description	Price
W004	VMC-081-M24	11/2" NPT End Ports, 1/2" NPT Outlets (8)	\$216



2 1-216-535-4848 85