

Two-Jaw Parallel Self-Centering Gripper - DH

- Double acting, with normally closed (-NC) or normally open (-NO) option.
- · Self-centering.
- Many jaw strokes available.
- See Sensor Reference Guide on page 1010 for a complete list of compatible sensors.



Quick#	7180	7181	7182	7183	7184	7185	7186				
Part#	DH1905	DH2208	DH2204	DH2712	DH2706	DH3516	DH3508				
Price	\$618.00	\$650.00	\$650.00	\$707.00	\$707.00	\$786.00	\$786.00				
Medium	Filtered, lubricated / non-lubricated compressed air										
Operating pressure range			22–116 psi								
Total opening force at 87 psi	33.7 lbf	45 lbf	90 lbf	65.2 lbf	130.4 lbf	112.4 lbf	224.8 lbf				
Total closing force at 87 psi	30.6 lbf	40.4 lbf	80.9 lbf	58.5 lbf	116.9 lbf	98.9 lbf	197.8 lbf				
Stroke (±0.3mm)	5mm	8mm	4mm	12mm	6mm	16mm	8mm				
Opening / closing time without load	0.01s	0.02s	0.02s	0.03s	0.03s	0.03s	0.03s				
Repetition accuracy	0.02mm										
Mid-stroke detection capability	Yes, see Sensor Reference Guide on page 1010 for details.										
Weight	87g	148g	150g	255g	260g	460g	470g				

Use Quick#s for easy online ordering.

For more information visit: www.EMIcorp.com

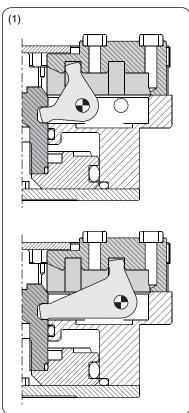


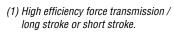
Two-Jaw Parallel Self-Centering Gripper - DH

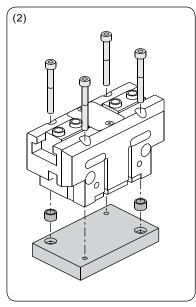


NEW

Automate your Machine Tending Process! Find our Machine Tending Gripper Kits for DH & TH grippers on page 162.







(2) Possibility of front fastening with through screws.







(3) Optional teachable PRO (3a), SS or SN (3b), or inductive (3c) sensors available.

Quick#	7187	7188	7189	7190	7191	7192	7193	7194			
Part#	DH4420	DH4410	DH5526	DH5512	DH6632	DH6616	DH8750	DH8728			
Price	\$894.00	\$894.00	\$1044.00	\$1044.00	\$1405.00	\$1405.00	\$1796.00	\$1796.00			
Medium	Filtered, lubricated / non-lubricated compressed air										
Operating pressure range	22–116 psi										
Total opening force at 87 psi	182 lbf	364.2 lbf	281 lbf	607 lbf	413.6 lbf	827.3 lbf	701.4 lbf	1236.4 lbf			
Total closing force at 87 psi	164.1 lbf	328.2 lbf	249.5 lbf	539.5 lbf	368.7 lbf	737.4 lbf	638.4 lbf	1124 lbf			
Stroke (±0.3mm)	20mm	10mm	26mm	12mm	32mm	16mm	50mm	28mm			
Opening / closing time without load	0.08s	0.08s	0.11s	0.08s	0.15s	0.15s	0.21s	0.21s			
Repetition accuracy	0.02mm										
Mid-stroke detection capability	Yes, see Sensor Reference Guide on page 1010 for details.										
Weight	780g	800g	1350g	1370g	2630g	2670g	4990g	5050g			